CSC4200/5200 – COMPUTER NETWORKING

Instructor: Susmit Shannigrahi

NETWORK SECURITY - CONTINUED sshannigrahi@tntech.edu



Security Roadmap

What is network security? Principles of cryptography Message integrity Authentication Securing TCP connections: SSL Network layer security: IPsec **Operational security: firewalls and IDS**

What is network security?

confidentiality: only sender, intended receiver should "understand" message contents

- sender encrypts message
- receiver decrypts message

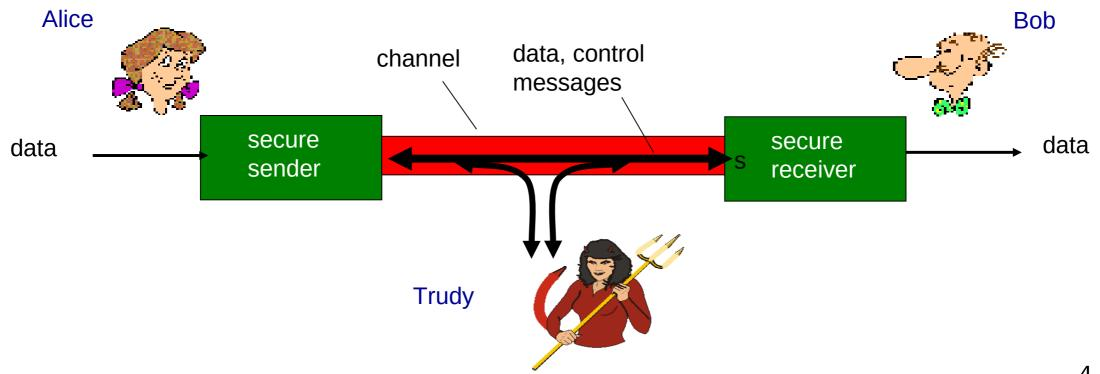
authentication: sender, receiver want to confirm identity of each other

message integrity: sender, receiver want to ensure message not altered (in transit, or afterwards) without detection

access and availability: services must be accessible and available to users

Friends and enemies: Alice, Bob, Trudy

- Bob and Alice want to communicate "securely"
- Trudy may intercept, delete, add messages



Some example problems

- eavesdrop: intercept messages
- actively insert messages into connection
- impersonation: can fake (spoof) source address in packet (or any field in packet)
- hijacking: "take over" ongoing connection by removing sender or receiver, inserting himself in place
- denial of service: prevent service from being used by others (e.g., by overloading resources)

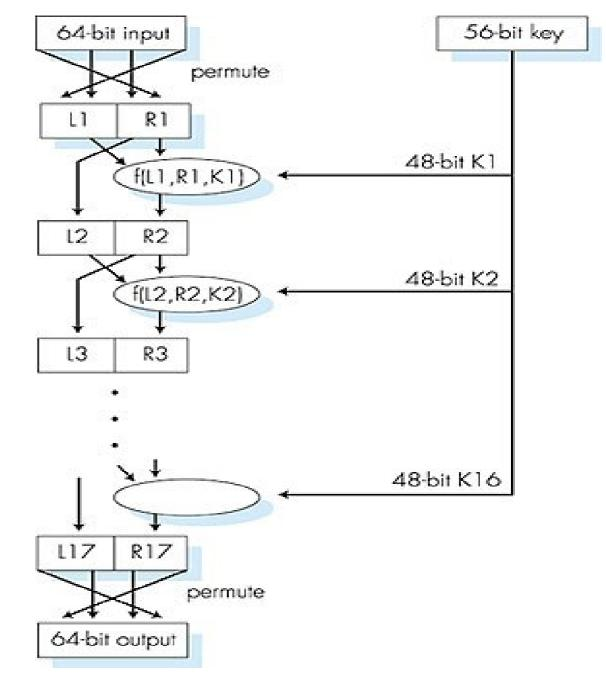
Symmetric key crypto: DES

DES operation

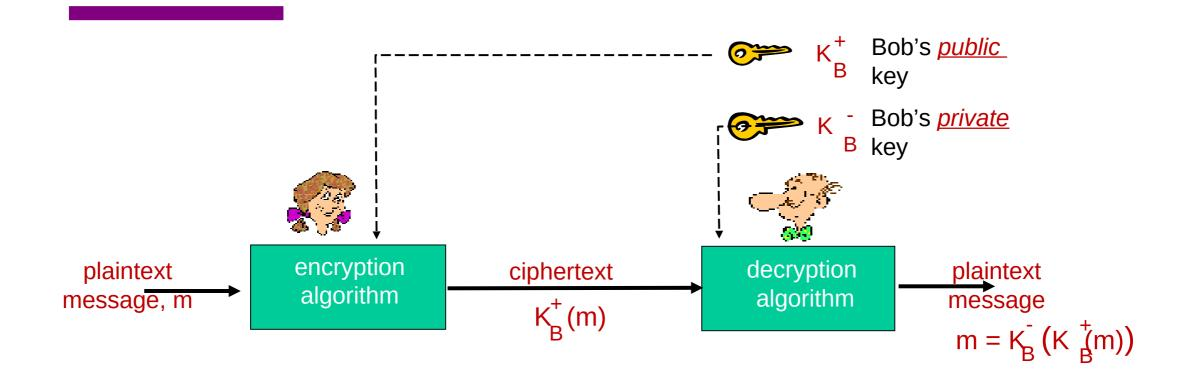
initial permutation

16 identical "rounds" of function application, each using different 48 bits of key

final permutation



Public key cryptography

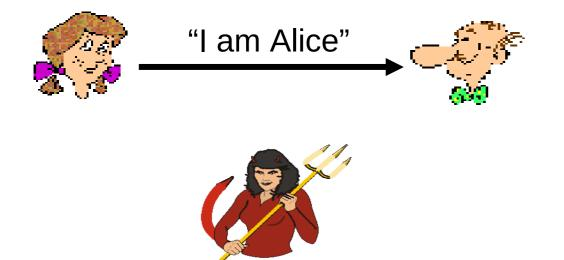


Roadmap

What is network security? Principles of cryptography Message integrity Authentication Securing TCP connections: SSL Network layer security: IPsec **Operational security: firewalls and IDS**

Authentication

Goal: Bob wants Alice to "prove" her identity to him <u>*Protocol ap1.0:*</u> Alice says "I am Alice"




Failure scenario??

Authentication

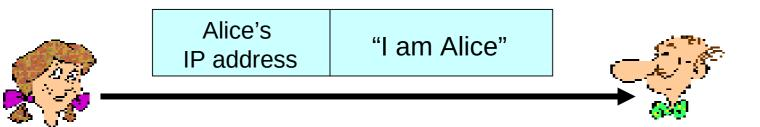
Goal: Bob wants Alice to "prove" her identity to him

Protocol ap1.0: Alice says "I am Alice"



in a network, Bob can not "see" Alice, so Trudy simply declares herself to be Alice

Protocol ap2.0: Alice says "I am Alice" in an IP packet containing her source IP address

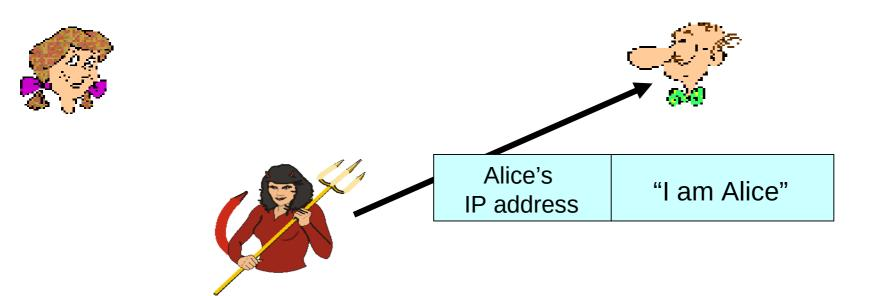


Failure scenario??



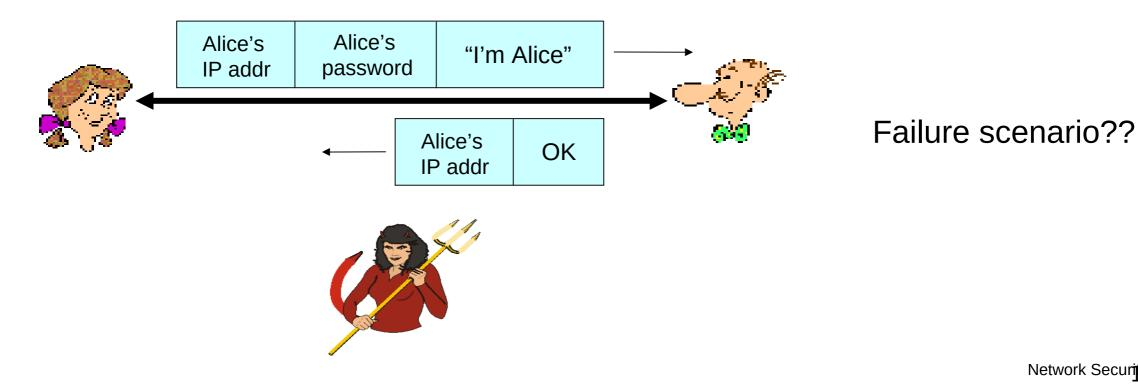
Network Security

Protocol ap2.0: Alice says "I am Alice" in an IP packet containing her source IP address



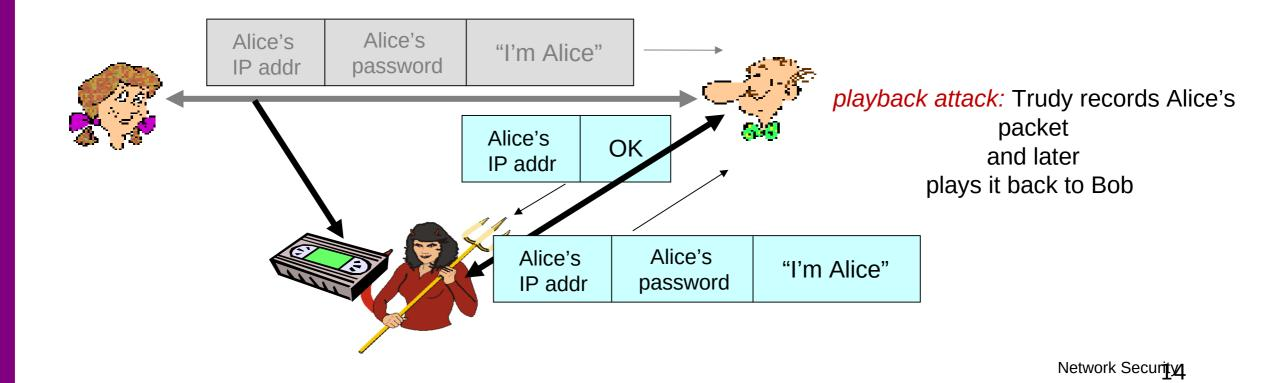
Trudy can create a packet "spoofing" Alice's address

Protocol ap3.0: Alice says "I am Alice" and sends her secret password to "prove" it.

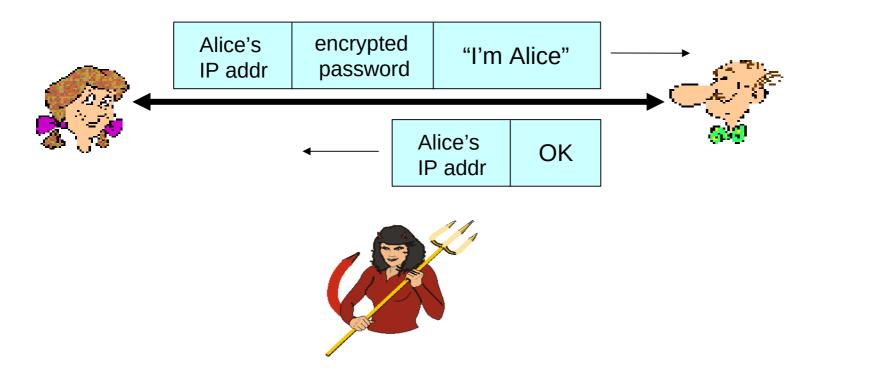


Network Security

Protocol ap3.0: Alice says "I am Alice" and sends her secret password to "prove" it.

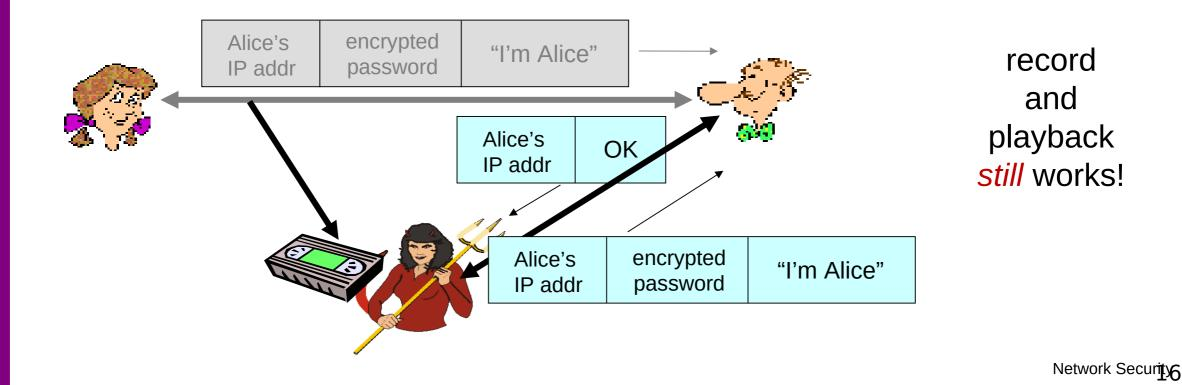


Protocol ap3.1: Alice says "I am Alice" and sends her *encrypted* secret password to "prove" it.

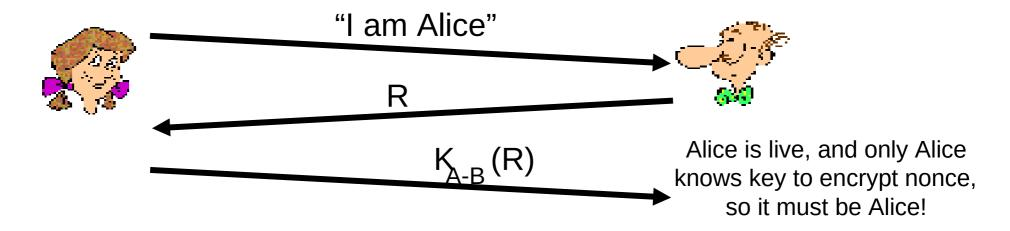


Failure scenario??

Protocol ap3.1: Alice says "I am Alice" and sends her *encrypted* secret password to "prove" it.



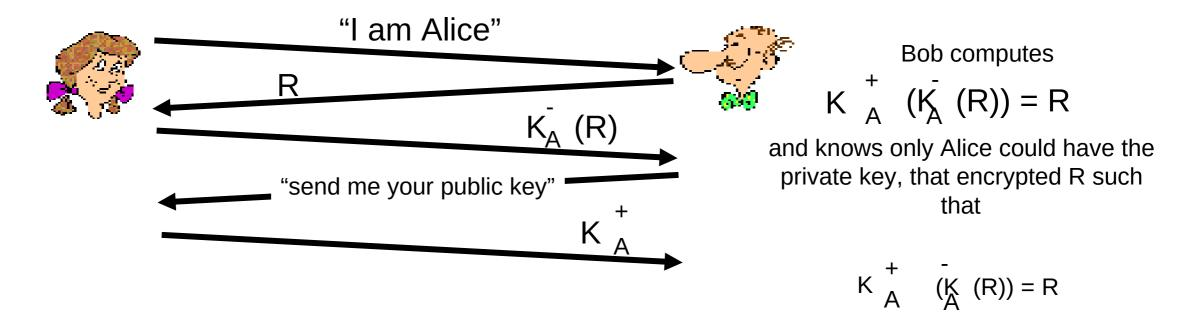
Goal: avoid playback attack nonce: number (R) used only once-in-a-lifetime ap4.0: to prove Alice "live", Bob sends Alice nonce, R. Alice must return R, encrypted with shared secret key



Failures, drawbacks?

Authentication: ap5.0

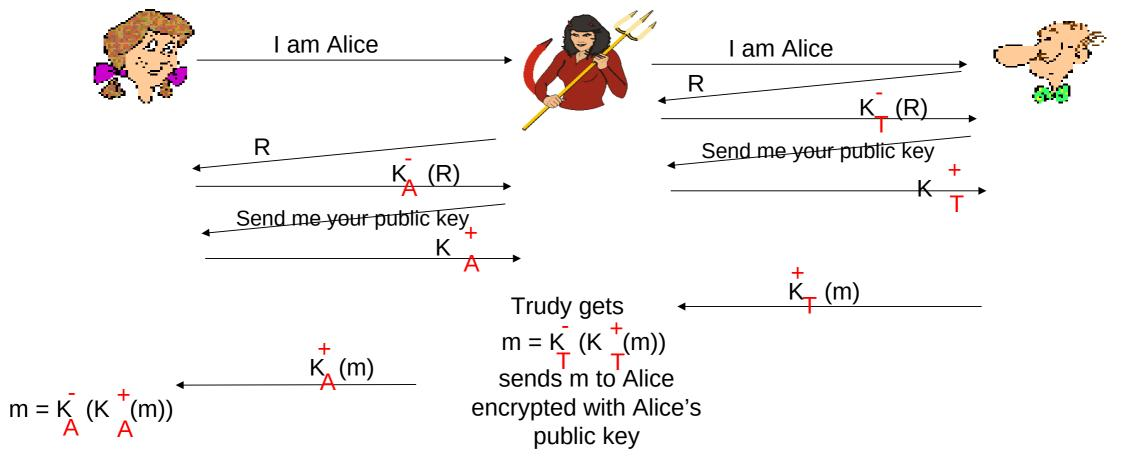
ap4.0 requires shared symmetric key
can we authenticate using public key techniques?
ap5.0: use nonce, public key cryptography



18 Network Security

ap5.0: security hole

man (or woman) in the middle attack: Trudy poses as Alice (to Bob) and as Bob (to Alice)



ap5.0: security hole

man (or woman) in the middle attack: Trudy poses as Alice (to Bob) and as Bob (to Alice)



difficult to detect:

- ^I Bob receives everything that Alice sends, and vice versa.
- ^I problem is that Trudy receives all messages as well!

Roadmap

What is network security? Principles of cryptography Message integrity Authentication Securing TCP connections: SSL Network layer security: IPsec **Operational security: firewalls and IDS**

SSL: Secure Sockets Layer

widely deployed security protocol

supported by almost all browsers, web servers

https

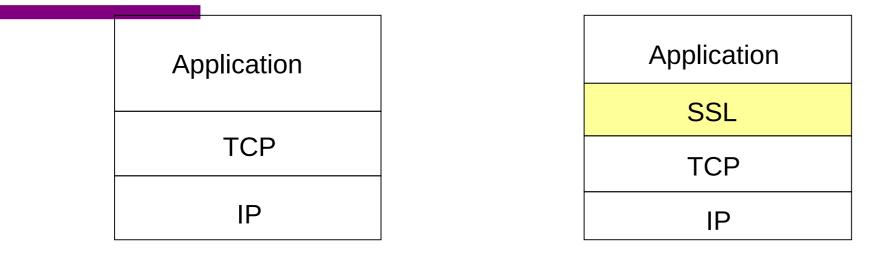
billions \$/year over SSL

- mechanisms: [Woo 1994], implementation: Netscape
- variation -TLS: transport layer security, RFC 2246
- □ provides
 - Confidentiality
 - I integrity
 - authentication

original goals:

- Web e-commerce transactions
- encryption (especially creditcard numbers)
- Web-server authentication
- optional client authentication
- I minimum hassle in doing business with new merchant
- ^I available to all TCP applications
 - secure socket interface

SSL and TCP/IP

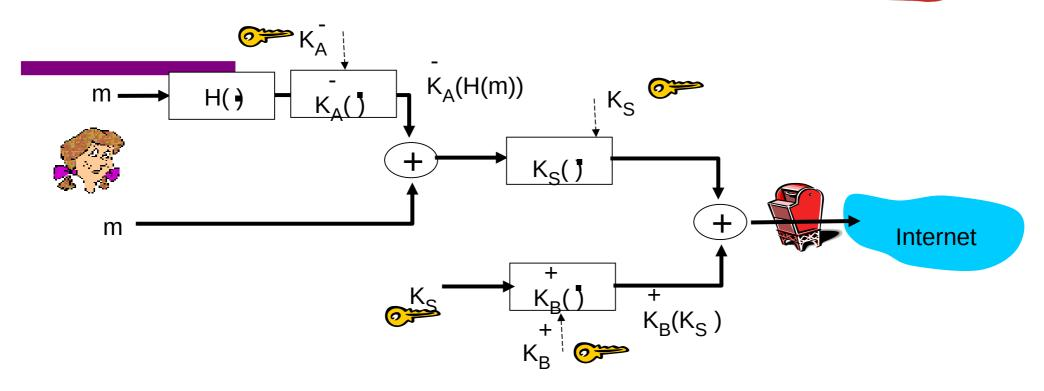


normal application

application with SSL

- SSL provides application programming interface (API) to applications
- C and Java SSL libraries/classes readily available

Could do something like PGP:



- but want to send byte streams & interactive data
- want set of secret keys for entire connection
- want certificate exchange as part of protocol: handshake phase

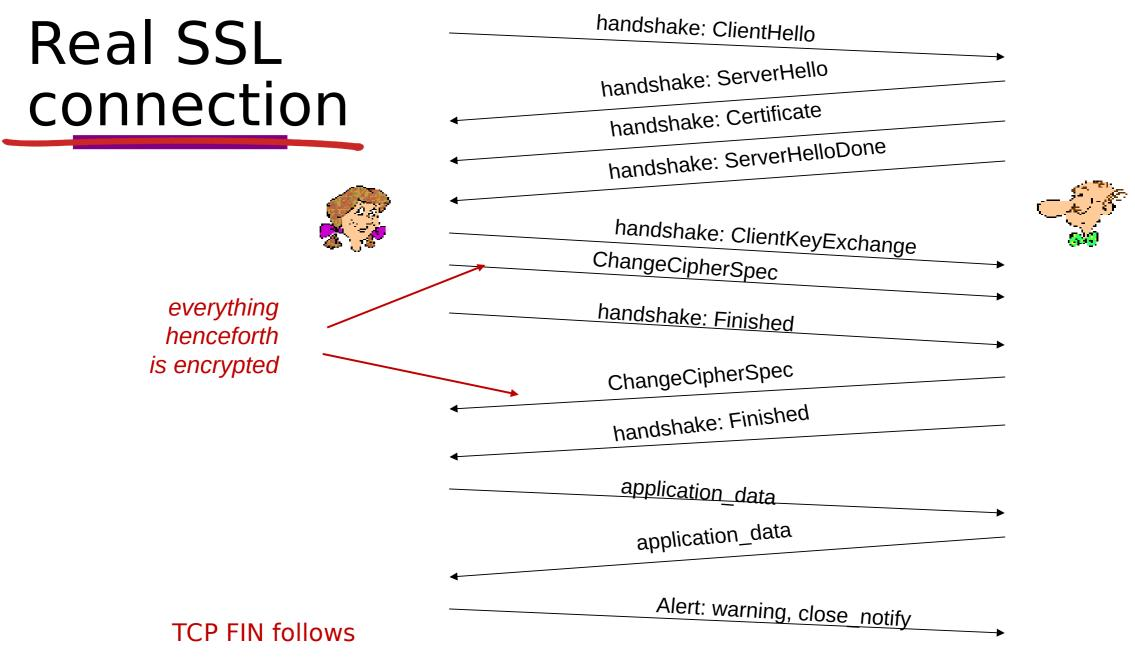
Real SSL: handshake (1)

Purpose

- 1. server authentication
- 2. negotiation: agree on crypto algorithms
- 3. establish keys
- 4. client authentication (optional)

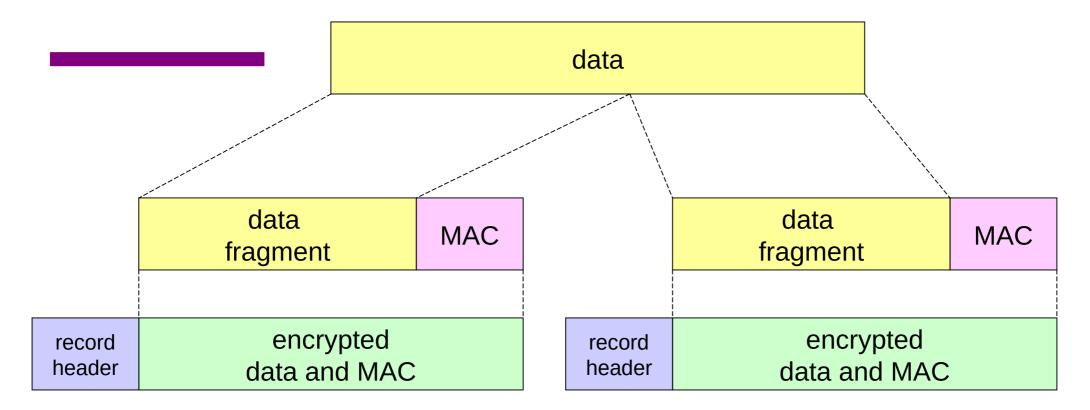
Real SSL: handshake (2)

- client sends list of algorithms it supports, along with client nonce
- 2. server chooses algorithms from list; sends back: choice + certificate + server nonce
- client verifies certificate, extracts server's public key, generates pre_master_secret, encrypts with server's public key, sends to server
- 4. client and server independently compute encryption and MAC keys from pre_master_secret and nonces
- 5. client sends a MAC of all the handshake messages
- 6. server sends a MAC of all the handshake messages



Network Security

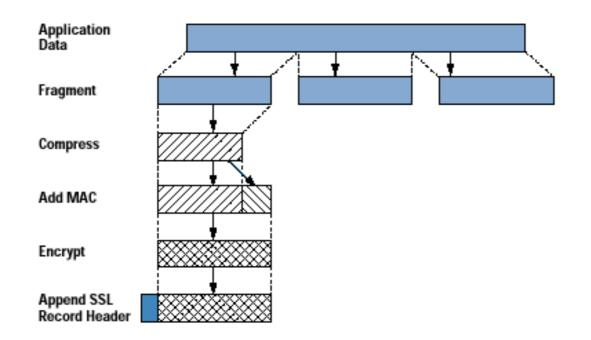
SSL record protocol



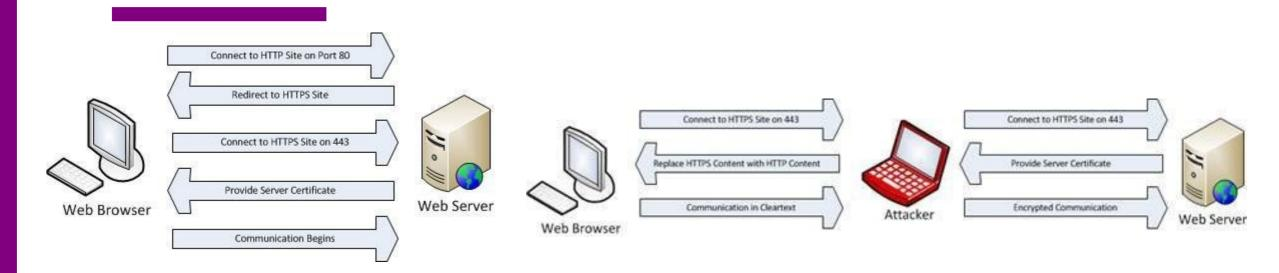
record header: content type; version; length

MAC: includes sequence number, MAC key M_x fragment: each SSL fragment 2¹⁴ bytes (~16 Kbytes)

Application and SSL



SSL and HTTPS



Roadmap

What is network security? Principles of cryptography Message integrity Authentication Securing TCP connections: SSL Network layer security: VPN and IPsec **Operational security: firewalls and IDS**

What is network-layer confidentiality ?

between two network entities:

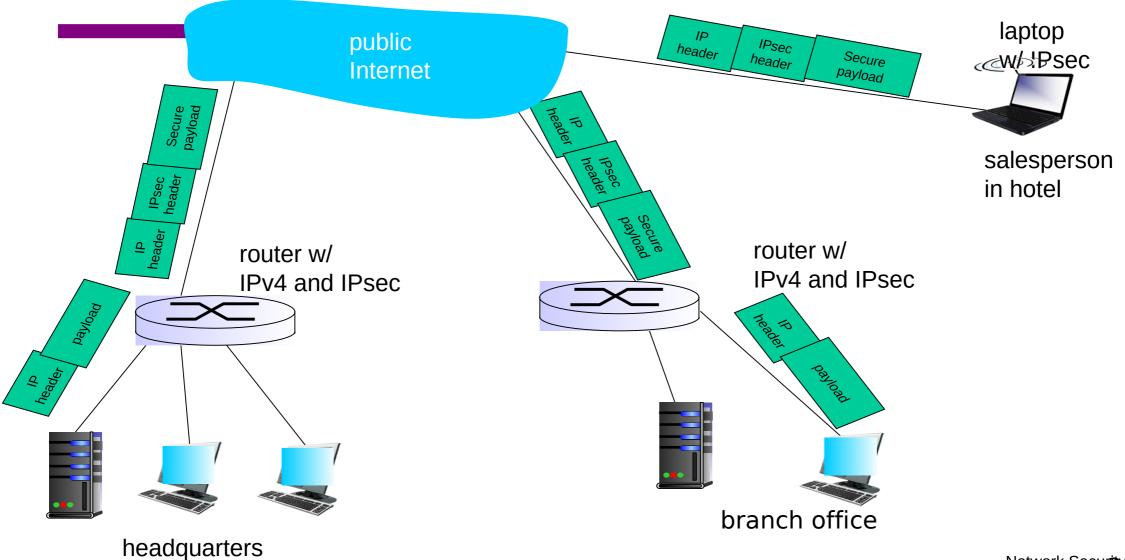
- sending entity encrypts datagram payload, payload could be:
 - TCP or UDP segment, ICMP message, OSPF message
- all data sent from one entity to other would be hidden:
 - web pages, e-mail, P2P file transfers, TCP SYN packets ...
- "blanket coverage"

Virtual Private Networks (VPNs)

motivation:

- I institutions often want private networks for security.
 - costly: separate routers, links, DNS infrastructure.
- VPN: institution's inter-office traffic is sent over public Internet instead
 - encrypted before entering public Internet
 - logically separate from other traffic

Virtual Private Networks (VPNs)




Network Security

IPsec services

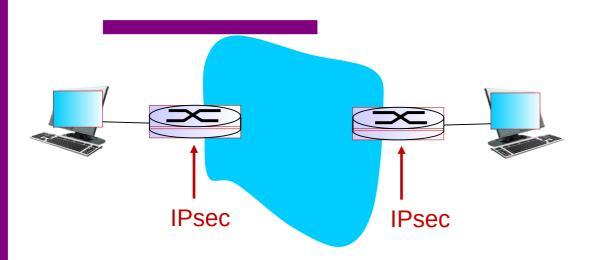
- data integrity
- origin authentication
- replay attack prevention
- confidentiality
- two protocols providing different service models:
 - AH
 - ESP

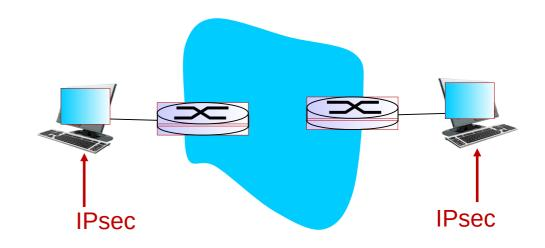
IPsec transport mode



- IPsec datagram emitted and received by end-system
- protects upper level protocols

IPsec – tunneling mode





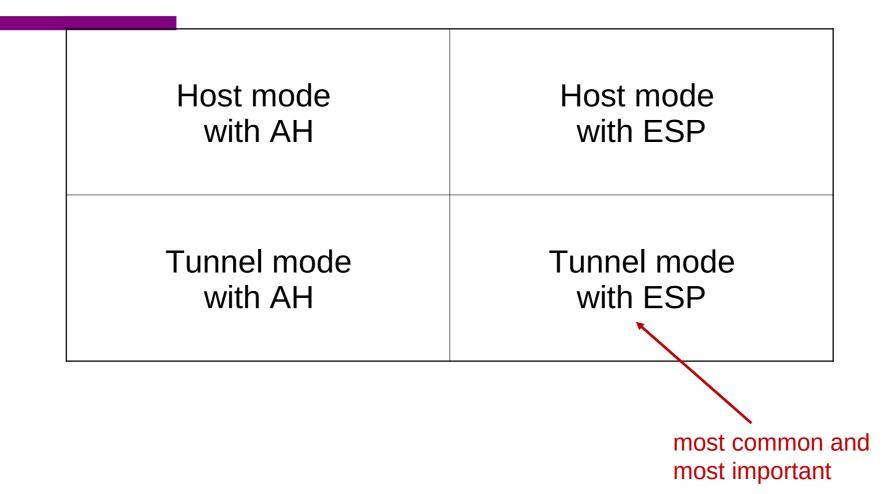
 edge routers IPsecaware hosts IPsec-aware



Two IPsec protocols

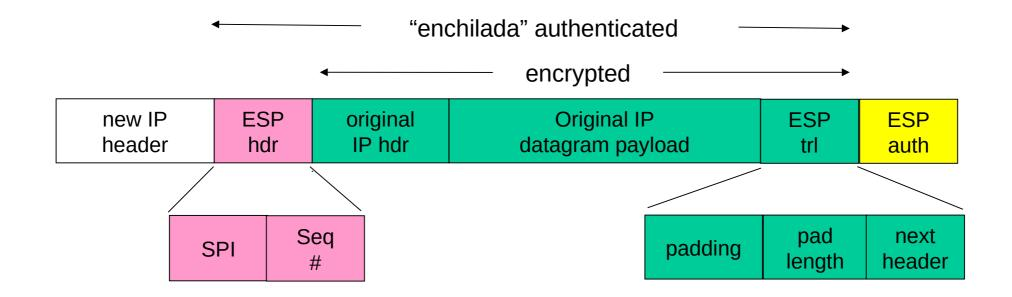
- Authentication Header (AH) protocol
 - provides source authentication & data integrity but not confidentiality
- Encapsulation Security Protocol (ESP)
 - provides source authentication, data integrity, and confidentiality
 - more widely used than AH

Four combinations are possible!

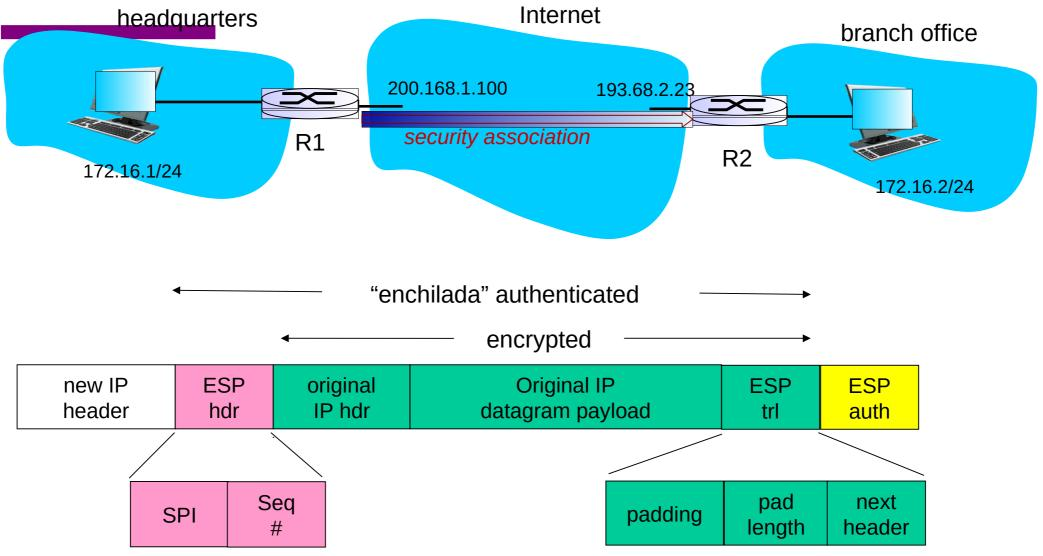




focus for now on tunnel mode with ESP



What happens?



Network Security

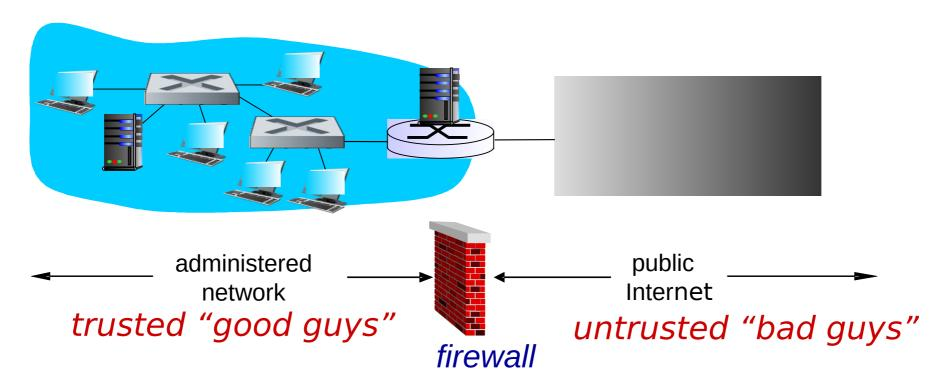
Roadmap

What is network security? Principles of cryptography Message integrity Authentication Securing TCP connections: SSL Network layer security: VPN and IPsec **Operational security: firewalls and IDS**

Firewalls

- firewall -

isolates organization's internal net from larger Internet, allowing some packets to pass, blocking others



Firewalls: why

prevent denial of service attacks:

SYN flooding: attacker establishes many bogus TCP connections, no resources left for "real" connections

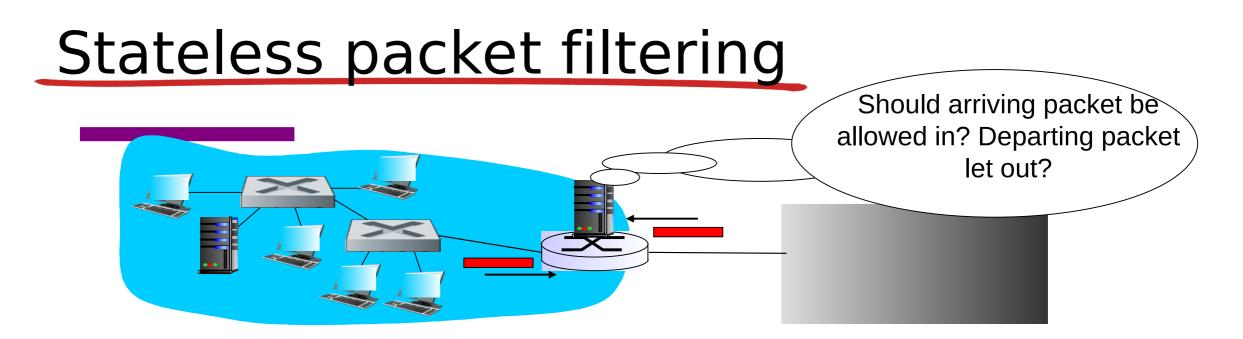
prevent illegal modification/access of internal data

I e.g., attacker replaces CIA's homepage with something else allow only authorized access to inside network

set of authenticated users/hosts

three types of firewalls:

- stateless packet filters
- stateful packet filters
- application gateways



- internal network connected to Internet via *router firewall*
- router *filters packet-by-packet*, decision to forward/drop packet based on:
 - source IP address, destination IP address
 - TCP/UDP source and destination port numbers
 - ICMP message type
 - TCP SYN and ACK bits

Stateless packet filtering: example

- example 1: block incoming and outgoing datagrams with IP protocol field = 17 and with either source or dest port = 23
 - result: all incoming, outgoing UDP flows and telnet connections are blocked
- *example 2:* block inbound TCP segments with ACK=0.
 - result: prevents external clients from making TCP connections with internal clients, but allows internal clients to connect to outside.

Stateless packet filtering: more examples

Policy	Firewall Setting			
No outside Web access.	Drop all outgoing packets to any IP address, port 80			
No incoming TCP connections, except those for institution's public Web server only.	Drop all incoming TCP SYN packets to any IP except 130.207.244.203, port 80			
Prevent Web-radios from eating up the available bandwidth.	Drop all incoming UDP packets - except DNS and router broadcasts.			
Prevent your network from being used for a smurf DoS attack.	Drop all ICMP packets going to a "broadcast" address (e.g. 130.207.255.255).			
Prevent your network from being tracerouted	Drop all outgoing ICMP TTL expired traffic			

Access Control Lists

ACL: table of rules, applied top to bottom to incoming packets: (action, condition) pairs

action	source address	dest address	protocol	source port	dest port	flag bit
allow	222.22/16	outside of 222.22/16	ТСР	> 1023	80	any
allow	outside of 222.22/16	222.22/16	TCP	80	80 > 1023	
allow	222.22/16	outside of 222.22/16	UDP	> 1023	53	
allow	outside of 222.22/16	222.22/16	UDP	53	> 1023	
deny	all	all	all	all	all	all

Stateful packet filtering

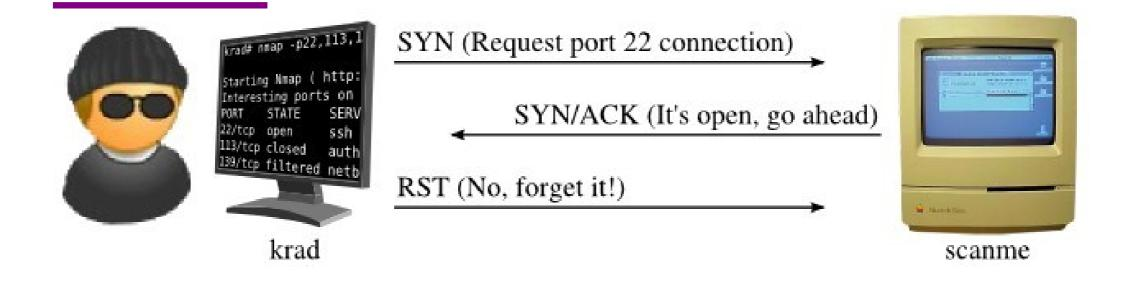
- stateless packet filter: heavy handed tool
 - admits packets that "make no sense," e.g., dest port = 80, ACK bit set, even though no TCP connection established:

action	source address	dest address	protocol	source port	dest port	flag bit	
allow	outside of 222.22/16	222.22/16	ТСР	80	> 1023	ACK	

stateful packet filter: track status of every TCP connection

- track connection setup (SYN), teardown (FIN): determine whether incoming, outgoing packets "makes sense"
- timeout inactive connections at firewall: no longer admit packets

Stateless packet filtering: problems



If network security interests you: https://nmap.org/book/

Stateful packet filtering

ACL augmented to indicate need to check connection state table before admitting packet

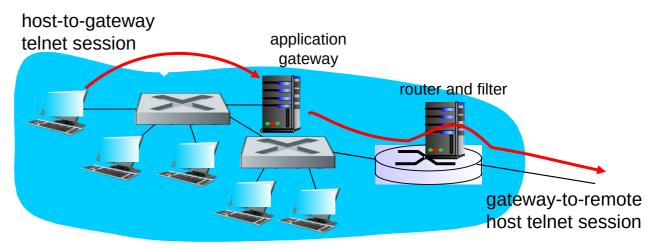
action	source address	dest address	proto	source port	dest port	flag bit	check conxion
allow	222.22/16	outside of 222.22/16	ТСР	> 1023	80	any	
allow	outside of 222.22/16	222.22/16	ТСР	80	> 1023	ACK	X
allow	222.22/16	outside of 222.22/16	UDP	> 1023	53		
allow	outside of 222.22/16	222.22/16	UDP	53	> 1023		X
deny	all	all	all	all	all	all	

Application gateways filters packets on application data as well as on IP/TCP/UDP fields. example: allow select internal users to telnet outside.

- **1**. require all telnet users to telnet through gateway.
- 2. for authorized users, gateway sets up telnet connection to dest host. Gateway relays data between 2 connections
- router filter blocks all telnet connections not originating from gateway.

Application gateways

- filter packets on application data as well as on IP/TCP/UDP fields.
- *example:* allow select internal users to telnet outside



- 1. require all telnet users to telnet through gateway.
- 2. for authorized users, gateway sets up telnet connection to dest host. Gateway relays data between 2 connections
- router filter blocks all telnet connections not originating from gateway.

Limitations of firewalls, gateways

- *IP spoofing:* router can't know if data "really" comes from claimed source
- if multiple app's. need special treatment, each has own app. gateway
- client software must know how to contact gateway.
 - e.g., must set IP address
 of proxy in Web browser

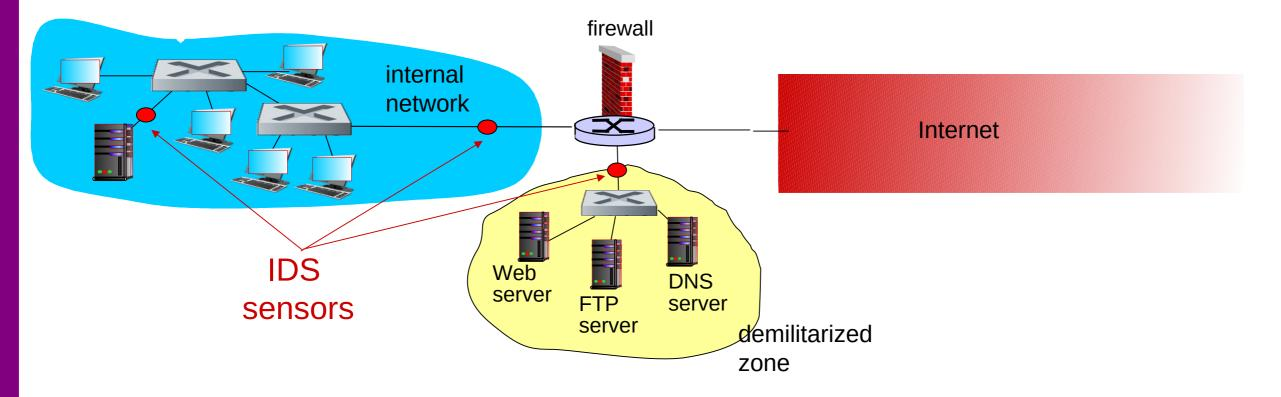
- filters often use all or nothing policy for UDP
- tradeoff: degree of communication with outside world, level of security
- many highly protected sites still suffer from attacks

Intrusion detection systems

- packet filtering:
 - operates on TCP/IP headers only
 - no correlation check among sessions
- IDS: intrusion detection system
 - deep packet inspection: look at packet contents (e.g., check character strings in packet against database of known virus, attack strings)
 - examine correlation among multiple packets
 - port scanning
 - network mapping
 - DoS attack

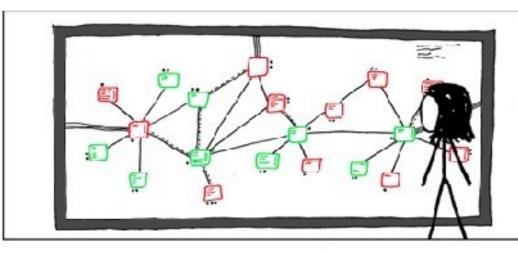
Intrusion detection systems


multiple IDSs: different types of checking at different locations

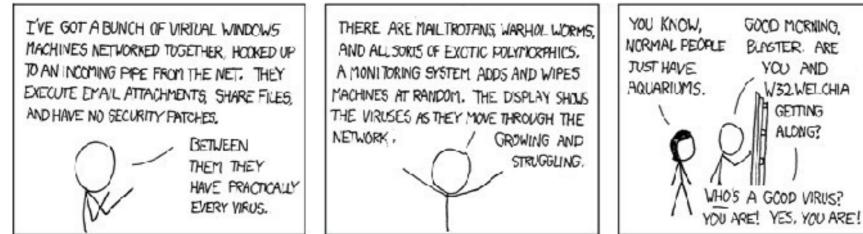


Honeypots

mechanism set to detect, deflect unauthorized use of systems.







Network Security (summary)

basic techniques.....

- cryptography (symmetric and public)
- message integrity
- end-point authentication
- used in many different security scenarios
 - secure email
 - secure transport (SSL)
 - IP sec
 - 802.11

operational security: firewalls and IDS