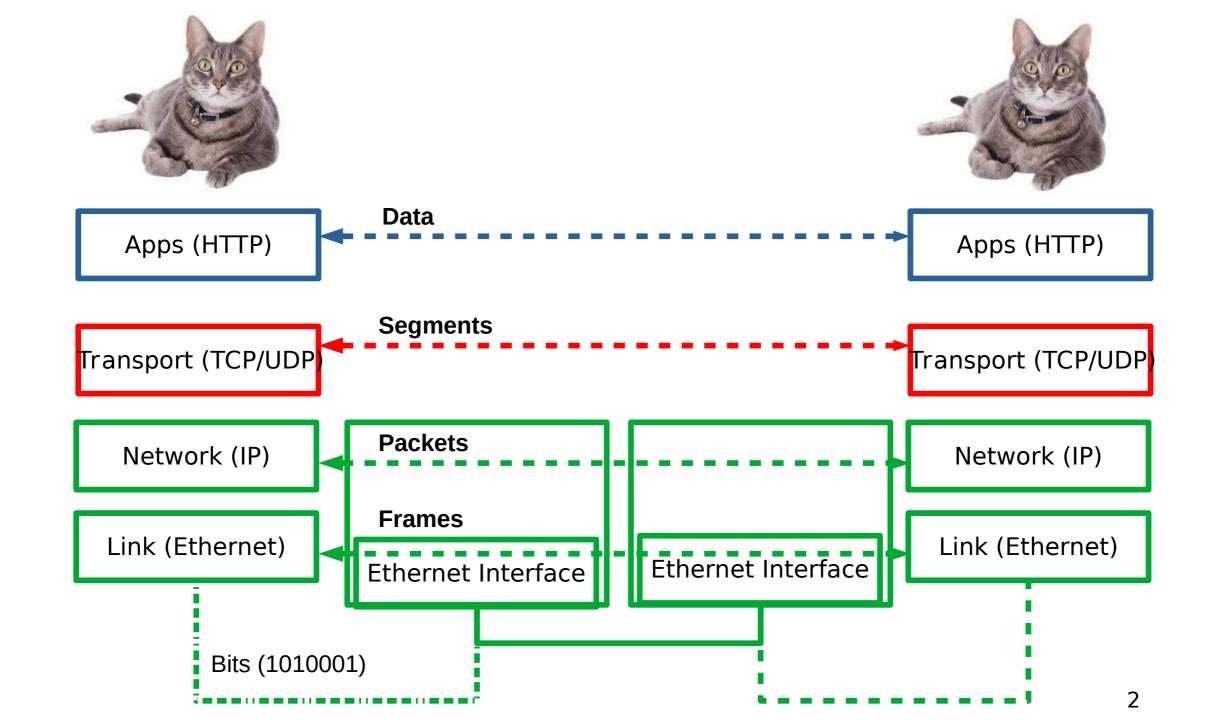
#### CSC4200/5200 - COMPUTER NETWORKING

**Instructor: Susmit Shannigrahi** 

#### TRANSPORT LAYER PROTOCOLS

sshannigrahi@tntech.edu



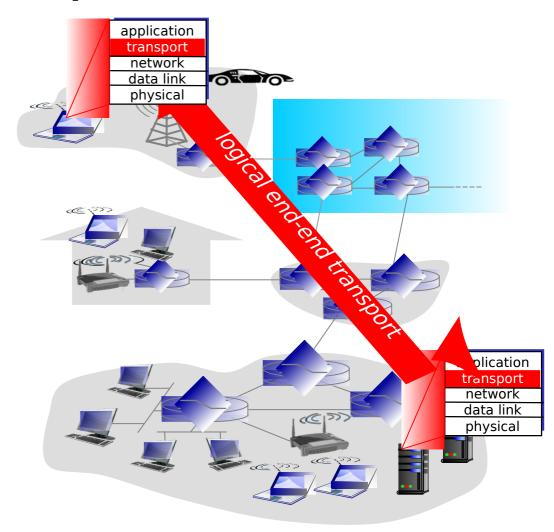


### What is transport layer?

• Problem: How to turn this host-to-host packet delivery service into a process-to-process communication channel?

# Transport services and protocols

- provide *logical communication* between app processes running on different hosts
- transport protocols run in end systems
  - send side: breaks app messages into segments, passes to network layer
  - rcv side: reassembles segments into messages, passes to app layer
- more than one transport protocol available to apps
  - Internet: TCP and UDP



## **Transport Layer**

### Our goals:

- understand principles behind transport layer services:
  - multiplexing,
    demultiplexing
  - reliable data transfer
  - flow control
  - congestion control

- learn about Internet transport layer protocols:
  - UDP: connectionless transport
  - TCP: connection-oriented reliable transport
  - TCP congestion control

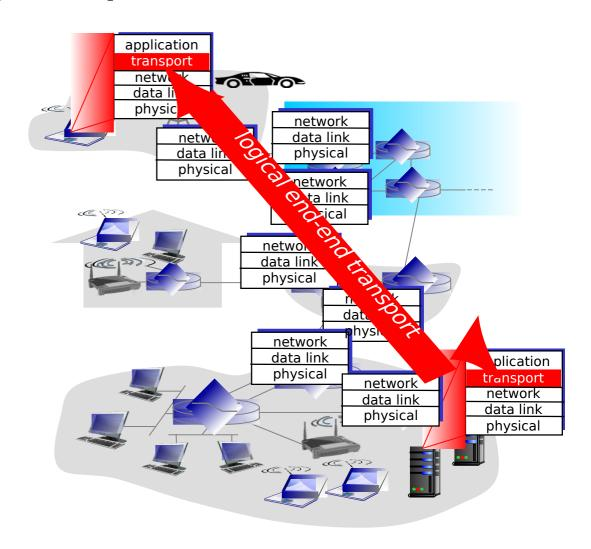
## Transport vs. network layer

- network layer: logical communication between hosts
- transport layer: logical communication between processes
  - relies on, enhances, network layer services

# Internet transport-layer protocols

# Reliable, in-order delivery (TCP)

- congestion control
- flow control
- connection setup
- unreliable, unordered delivery: UDP
  - no-frills extension of "best-effor t" IP
- services not available:
  - delay guarantees
  - bandwidth guarantees

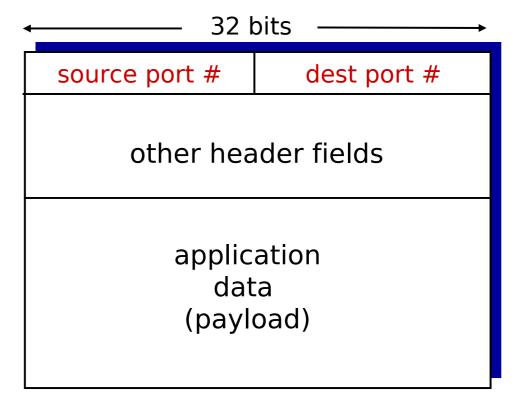


# Multiplexing/demultiplexing

- *multiplexing at sender:* — handle data from multiple demultiplexing at receiver: use header into to deliver sockets, add transport header (later used for demultiplexing) received segments to correct socket application application application socket process transport transport network network physical llnk link physical physical

## How demultiplexing works

- host receives IP datagrams
  - each datagram has source IP address, destination IP address
  - each datagram carries one transport-layer segment
  - each segment has source, destination port number
- host uses IP addresses & port numbers to direct segment to appropriate socket

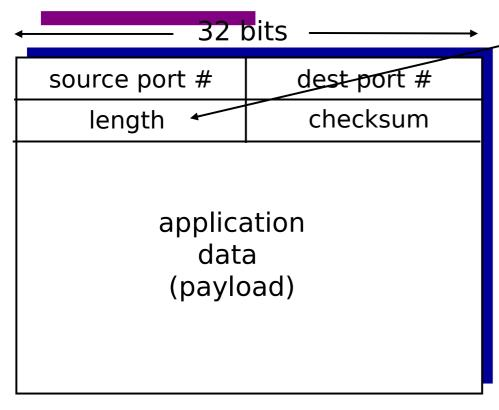


TCP/UDP segment format

## **UDP: User Datagram Protocol**

- •
- Lightweight communication
  - Avoid overhead and delays of ordered delivery
  - Send messages to and receive them from a socket
- connectionless:
  - no handshaking between UDP sender, receiver
  - each UDP segment handled independently of others

## UDP: segment header



**UDP** segment format


length, in bytes of UDP segment, including header

### Why would anyone use UDP?

- no connection establishment (which can add delay)
- simple: no connection state at sender, receiver
- small header size
- no congestion control: UDP can blast away as fast as desired

### Who uses UDP?

- Multimedia applications
  - Sending a lost frame is not worth it
  - By the time the packet is retransmitted, it's too late



- DNS
  - Small query
  - Connection establishment might be an overkill

# Principles of reliable data transfer

• important in application, transport, link layers top-10 list of important networking topics!



application layer

transport layer

(a) provided service

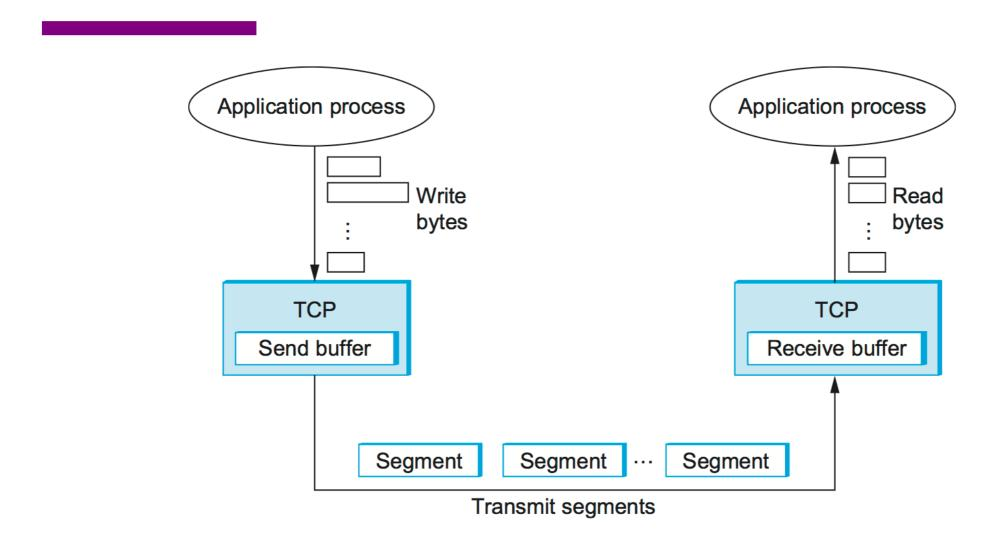
## TCP – Transmission Control Protocol

- point-to-point:
  - one sender, one receiver
- reliable, in-order *byte* steam:
  - no "message boundaries"
- pipelined:
  - TCP congestion and flow control set window size

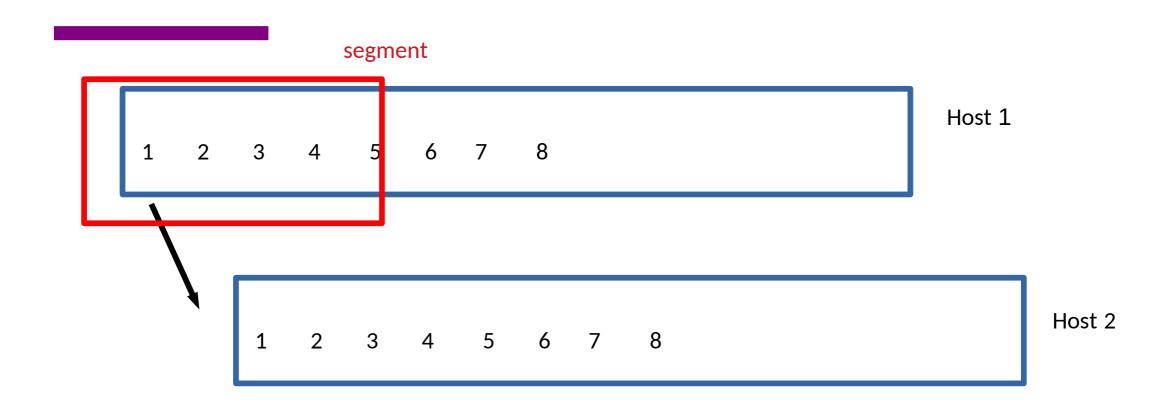
#### full duplex data:

- bi-directional data flow in same connection
- MSS: maximum segment size
- connection-oriented:
  - handshaking (exchange of control msgs) inits sender, receiver state before data exchange
- flow controlled:
  - sender will not overwhelm receiver

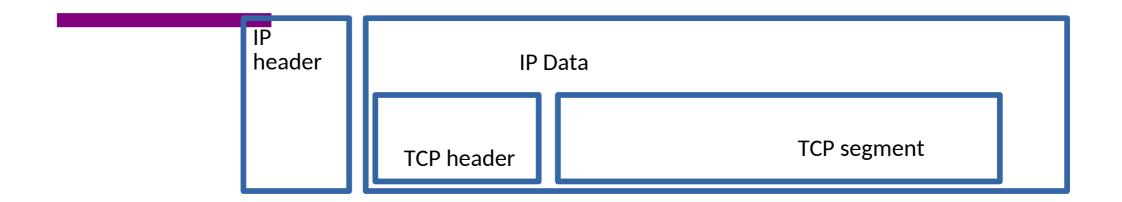
## TCP - Transmission Control Protocol



## TCP – Transmission Control Protocol



## TCP Segment

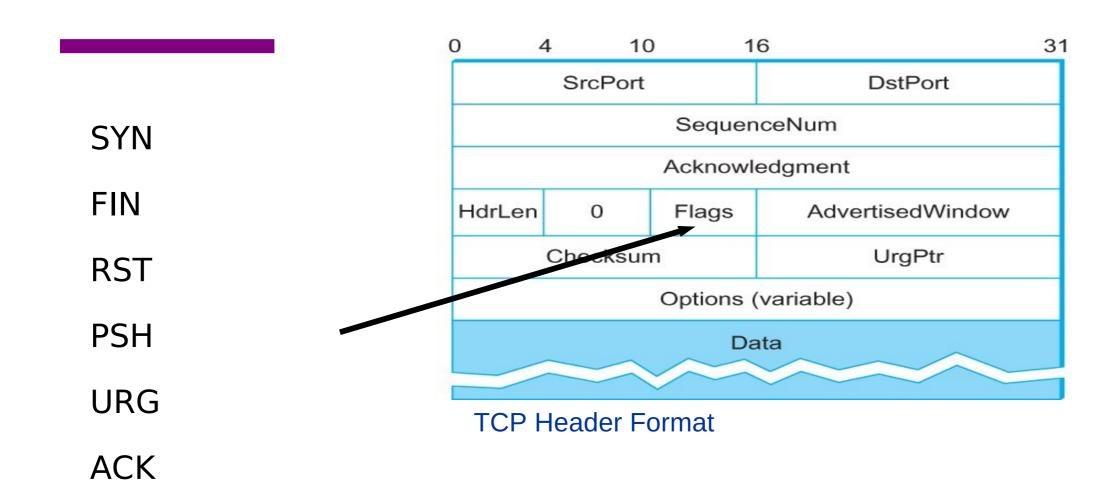


IP  $\rightarrow$  No more than MTU (1500 Bytes)

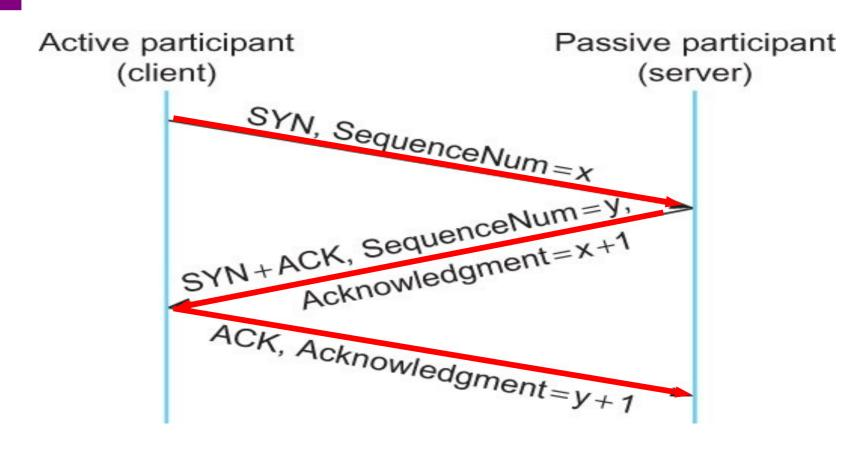
TCP header  $\rightarrow$  20 bytes

TCP segment  $\rightarrow$  1460 bytes

### TCP Header



## TCP Three-way Handshake



Timeline for three-way handshake algorithm

## TCP – Transmission Control Protocol

- point-to-point:
  - one sender, one receiver
- reliable, in-order *byte* steam:
  - no "message boundaries"
- pipelined:
  - TCP congestion and flow control set window size

#### full duplex data:

- bi-directional data flow in same connection
- MSS: maximum segment size
- connection-oriented:
  - handshaking (exchange of control msgs) inits sender, receiver state before data exchange
- flow controlled:
  - sender will not overwhelm receiver

### Reading Assignments

#### • UDP:

- https://book.systemsapproach.org/e2e/udp.html#simple-demultiplexor-udp
- About 15 minutes

#### TCP

- https://book.systemsapproach.org/e2e/tcp.html#reliable-byte-str eam-tcp
- End-to-End Issues, Segment Format, Connection Establishment and Termination